

# MBC-IQ-LAB

# **E**LECTRONICS



The MBC-IQ-LAB is a bias controller designed to stabilize the three operating bias points of a dual parallel modulator. This new version is fully automated and uses a reduced dither signal to provide a rock stable setpoint of your phase delays over time and environmental conditions. It has been designed for optimal performance in CS-SSB applications to ensure a robust and steady optical carrier extinction.

Finally, a user-friendly Graphical User Interface - GUI - is provided for monitoring and (manual) setpoint adjustments if desired.

#### **FEATURES**

- Designed for I&Q modulators
- Automated bias points (Min, Min, Quad)
- High stability
- High sensitivity

#### APPLICATIONS

Analog communications CS-SSB

#### **OPTIONS**

- Internal photodiode and tap coupler
- Dual drive IQ modulator

# Performance Highlights

Parameter	Min	Тур	Max	Unit
DC bias voltage	-12	-	+12	V
Automated locking points	DC1 MI	-		
Control	Remote			-

# **iXblue** PHOTONICS

# MBC-IQ-LAB

# **ELECTRONICS**

### **Bias Control Characteristics**

Parameter	Symbol	Condition	Min	Тур	Max	Unit
Timing						
Autoset	Auto	Automatic scan	-	20	-	S
Initialisation	-	Bias control stabilization time after a scan	-	30	180	S
Efficiency						
Optical output power stability	-	Standard deviation, over 2 hours, and modulator temperature controlled	-	± 0.1	-	dB

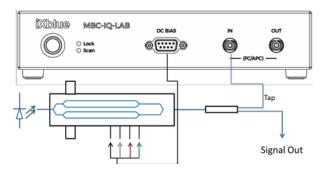
# **Electrical Characteristics**

Parameter	Symbol	Condition	Min	Тур	Max	Unit
DC1, 2 bias voltage	$V_{\rm bias}$	VDC <sub>1</sub> , VDC <sub>2</sub>	-12	-	+12	V
DC3 bias voltage	V <sub>bias</sub>	VDC <sub>3</sub>	-13.5	-	+13.5	V
	DC <sub>1</sub>	Automated		MIN (0 %)		-
Locking point	DC <sub>2</sub>	Automated MIN (0 %)		-		
	DC <sub>3</sub>	Automated	QUAD- (-50 %), QUAD+ (+50 %)		-	
Dither frequency DC <sub>1</sub>	F <sub>DC1</sub>	-	-	1120	-	Hz
Dither frequency DC <sub>2</sub>	F <sub>DC1</sub>	-	-	840	-	Hz
Dither amplitude	V <sub>DC1, 2, 3</sub>	-	5	-	1 000	mVpp
Dither amplitude step	ΔV <sub>DC1, 2, 3</sub>	-	1	-	-	mVpp

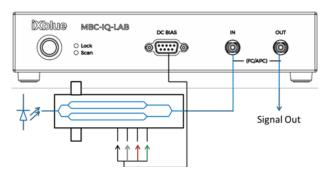
# **Optical Characteristics**

Parameter	Symbol	Condition	Min	Тур	Max	Unit
MBC-IQ-LAB-A1: MBC with embedded PD and tap-coupler						
Wavelength	λ	-	1530	1550	1625	nm
Insertion loss	IL	-	-	1.4	-	dB
MBC-IQ-LAB-A0: MBC without PD and tap-coupler						
Wavelength	λ	MBC-IQ-LAB-A0	900	-	1 600	nm

#### MBC-IQ-LAB-A0: set-up with an IQ modulator



#### MBC-IQ-LAB-A1: set-up with an IQ modulator





# **ELECTRONICS**

### Absolute Maximum Rating

Stresses in excess of the absolute maximum ratings can cause permanent damage to the device. These are absolute stress ratings only. Functional operation of the device is not implied at these or any other conditions in excess of those given in the operational sections of the data sheet. Exposure to absolute maximum ratings for extended periods can adversely affect device reliability.

Parameter	Symbol	Condition	Min	Тур	Max	Unit
Operating temperature	-	-	-10	-	+45	°C
Storage temperature	-	-	-40	-	+70	°C

# **Output Power Stability**

# Graphical User Interface

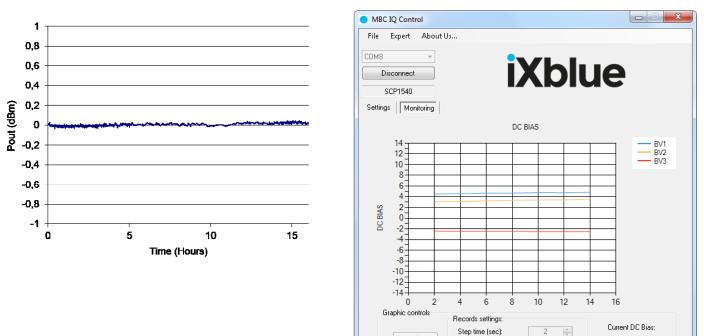
Save Graph

Clear Graph

Total Time (hour):

0

Stop



4.813

3.557

-2.526



# MBC-IQ-LAB

**ELECTRONICS** 

#### MBC-IQ-LAB



Dimensions	
Dimensions (W x H x D)	220 mm x 220 m x 52 mm
Power supply (rear panel)	100-120 V / 220-240 V automatic switch, 50-60 Hz
Interfaces	
Photodiode Input /coupler input	FC/APC connector
Bias Output	Specific DB9 connector to single channel connector
Communication	USB
Remote Control	
Minimum computer requirements	Windows XP SP3
Computer configuration	Recommended Windows XP-SP3, W7, W8

#### Ordering information

MBC-IQ-LAB-A0: No coupler, 900 nm to 1600 nm MBC-IQ-LAB-A1: Integrated coupler,1530 nm to 1625 nm

#### About us

iXblue Photonics produces specialty optical fibers and Bragg gratings based fiber optics components and provides optical modulation solutions based on the company lithium niobate (LiNbO<sub>3</sub>) modulators and RF electronic modules. iXblue Photonics serves a wide range of industries: sensing and instruments, defense, telecommunications, space and fiber lasers as well as research laboratories all over the world.

3, rue Sophie Germain 25 000 Besançon - FRANCE Tel. : +33 (0)1 30 08 87 43 iXblue reserves the right to change, at any time and without notice, the specifications, design, function or form of its products described herein. All statements, specification, technical information related to the products herein are given in good faith and based upon information believed to be reliable and accurate at the moment of printing. However the accuracy and completeness thereof is not guaranteed. No liability is assumed for any inaccuracies and as a result of use of the products. The user must validate all parameters for each application before use and he assumes all risks in connection with the use of the products