QDLASER

QLD1161-2030/8030 series

1120/1180 nm DFB Laser Butterfly Package

Preliminary

C00108-02 August 2015



1. DESCRIPTION

The QLD1161-2030/8030 series are 1120/1180-nm distributed feedback (DFB) lasers for use in scientific and industrial applications. The laser is assembled into a 14-pin butterfly package with an optical isolator, a monitor PD and a thermo-electric cooler.

2. FEATURES

- Single longitudinal mode operation at 1120 or 1180 nm
- Fiber-pigtailed 14-pin butterfly package with a TEC
- Optical isolator integration
- Polarization maintaining fiber integration
- Two types of pigtailed fiber diameter are available: 900 μm or 250 μm

3. APPLICATIONS

- Seed source for SHG
- Sensing

4. ABSOLUTE MAXIMUM RATINGS

PARAMETER	SYMBOL	RATING	UNIT
Optical Output power	P_{f}	50	mW
LD Forward Current	I_{F}	250	mA
LD Reverse Voltage	V_{RLD}	2	V
TEC Drive Current	I_{TEC}	2	A
TEC Drive Voltage	V_{TEC}	4.3	V
Operation Temperature	T _c	0 to 60	°C
Storage Temperature	T_{stg}	-40 to 85	°C
Lead Soldering Temperature (5 s)	$T_{ m sld}$	230	°C



5. OPTICAL AND ELECTRICAL CHARACTERISTICS

 $(T_{LD} = 25^{\circ}C, \text{ unless otherwise specified})$

(TED 20 0) different vise specified)							
PARAMETER		SYMBOL	TEST CONDITION	MIN	TYP	MAX	UNIT
Peak Wavelength	QLD1161-2030	$\lambda_{ m p}$	CW, P _f =30 mW	1115*	1120	1125*	nm
	QLD1161-8030			1175*	1180	1185*	
Temperature Coefficient of λ_p		$d\lambda_p/dT$	CW	-	0.08	-	nm/K
Current Coefficient of λ _p		$d\lambda_p/dI$	CW	-	0.01	-	nm/mA
Fiber Output Power		P_{f}	CW	30	-	-	mW
Threshold Current		I_{th}	CW	-	30	-	mA
Operation Current		I_{op}	CW, $P_f = 30 \text{ mW}$	-	150	200	mA
Operation Voltage		V_{op}	$CW, P_f = 30 \text{ mW}$	-	1.7	2.0	V
Sidemode Suppression Ratio		SMSR	$CW, P_f = 30 \text{ mW}$	-	40	-	dB
Polarization Extinction Ratio		PER	CW, P _f =30 mW	15	20		dB
Monitor PD Current		Im	$CW, P_f = 30 \text{ mW}$	50	100	1000	μΑ
Thermistor Resistance		Rth	$T_{LD} = 25^{\circ}C, B=3900 K$	9.5	10	10.5	kΩ
*D111							

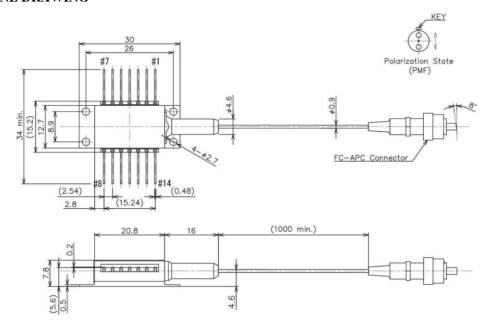
^{*}Peak wavelength tolerance of +/- 2nm is available as an option.

6. PRODUCT PART NUMBER

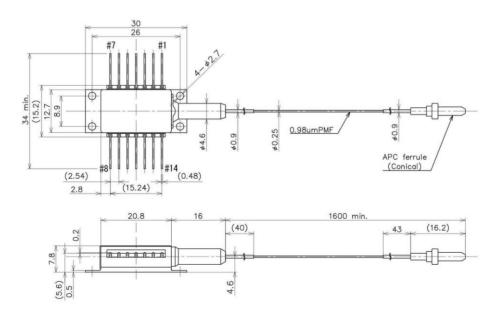
Part Number	Peak Wavelength	Peak Wavelength Output Power		Connector
QLD1161-2030	1120	1120		FC/APC
QLD1161-2030-11	1120 nm	30 mW	250 μm	Ferrule
QLD1161-8030	1100		900 μm	FC/APC
QLD1161-8030-11	1180 nm		250 μm	Ferrule



7. OUTLINE DRAWING



(a) 900 µm fiber diameter and FC/APC connector type

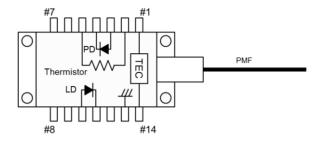


(b) 250 µm fiber diameter and ferrule type



8. PIN CONFIGURATION

No.	Description	No.	Description
1	TEC (+)	8	NC
2	Thermistor	9	NC
3	PD Anode	10	Laser Anode
4	PD Cathode	11	Laser Cathode
5	Thermistor	12	NC
6	NC	13	Case Ground
7	NC	14	TEC (-)



9. NOTICE

• Safety Information

This product is classified as Class 3B laser product, and complies with 21 CFR Part 1040.10.

Please do not take a look at laser lighting in operations since laser devices may cause troubles to human eyes.

Please do not eat, burn, break and make chemical process of the products since they contain GaAs material.

· Handling products

Semiconductor lasers are easily damaged by external stress such as excess temperature and ESD.

Please pay attention to handling products, and use within range of maximum ratings.

QD Laser takes no responsibility for any failure or unusual operation resulting from improper handling, or unusual physical or electrical stress.

RoHS

This product conforms to RoHS compliance related EU Directive 2011/65/EU.



QD Laser, Inc.

Contact: info@qdlaser.com http://www.qdlaser.com

Copyright 2013-2015 All Rights Reserved by QD Laser, Inc.

Keihin Bldg. 1F 1-1 Minamiwatarida-cho, Kawasaki-ku, Kawasaki, Kanagawa Zip 210-0855 Japan

All company or product names mentioned herein are trademarks or registered trademarks of their respective owners. Information provided in this data sheet is accurate at time of publication and is subject to change without advance notice.